## **DATA SNAPSHOT**

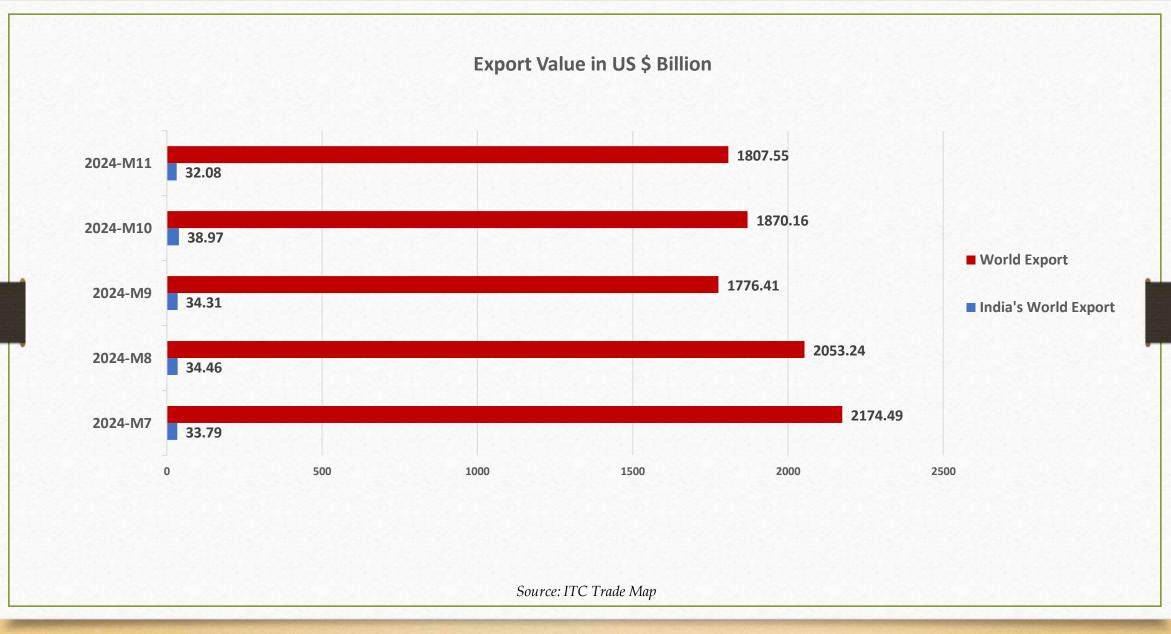
April 2025

Vol. 2, Issue 4



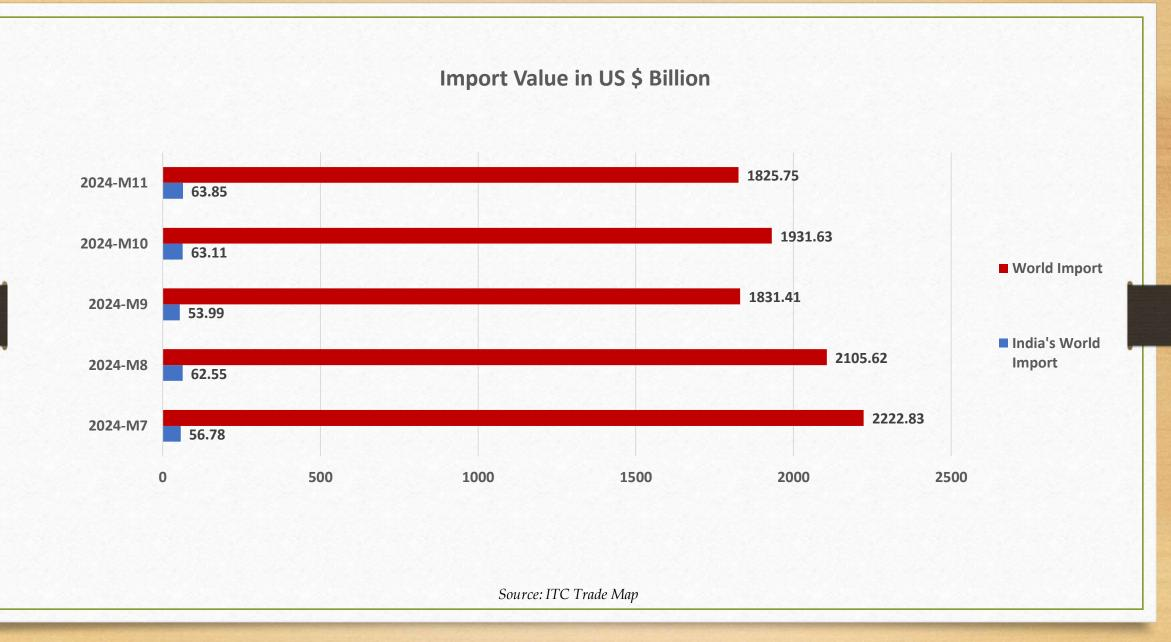
Month Wise India's & World Export Trade in July 2024 to November 2024 (Value in US\$ Billion)



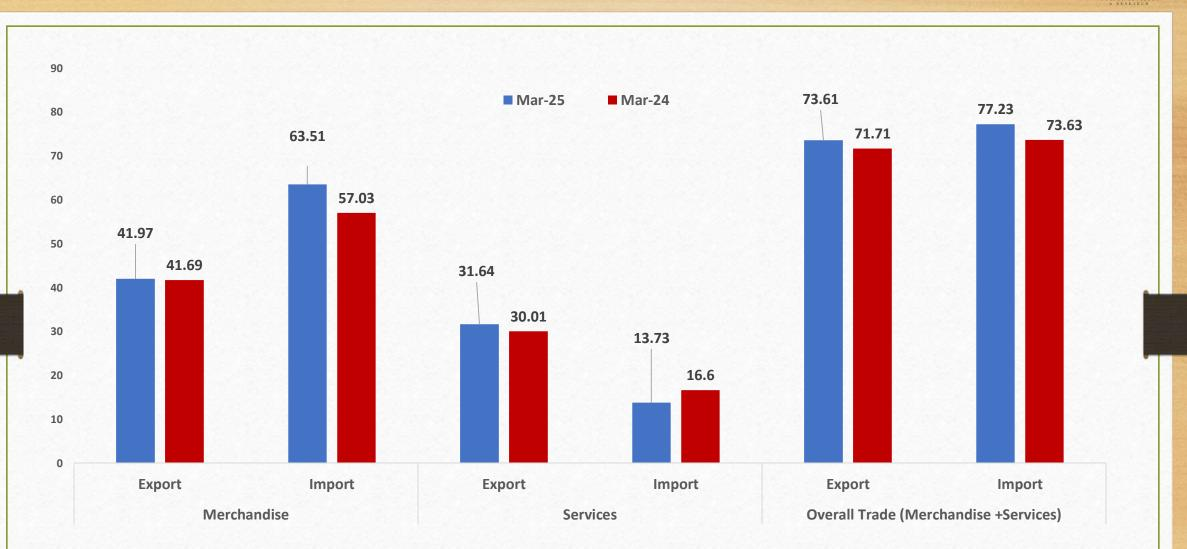


Month Wise India's & World Import Trade in July 2024 to November 2024 (Value in US\$ Billion)





India's Overall Exports & Import (Merchandise and Services Combined) In March 2024 & March 2025 (Value in US\$ Billion)



Source: DOC

VeK



Sl. No.	. No. HS Code Commodity		January 2024 (Value in US \$ Million)	n January 2025 (Value in U \$ Million)	
1	72023000	FERRO-SILICO-MANGANESE	72.31	83.13	
2	72031000	FERS PRDCT OBTND BY DRCT RDCTN OF IRON ORE	41.93	47.81	
3	72222012	BRIGHT BARS-NCKL CHROMIUM AUSTENITIC TYPE	28.26	46.59	
4	72071290	OTHERS	21.51	39.46	
5	72024100	FERRO-CHROMIUM CARBON CONTNG>4% BY WT 48.7		38.87	
6	72021100	FERO-MANGANESE,CARBON CONTNG>2% BY WEIGHT	33.44	37.39	
7	72107000	PRDCTS PAINTD, VRNSHD/COATD WTH PLSTCS	33.15	29.15	
8	72230091	WIRE OF STAINLS STL THICKER THAN 1.5 MM	16.26	24.67	
9	72101290	OTHER PLATES, SHEETS, STRIPS	7.17	20.8	
10	72224020 ANGLES ETC.OF LESS THAN 80 MM		14.08	15.73	

Source: DOC



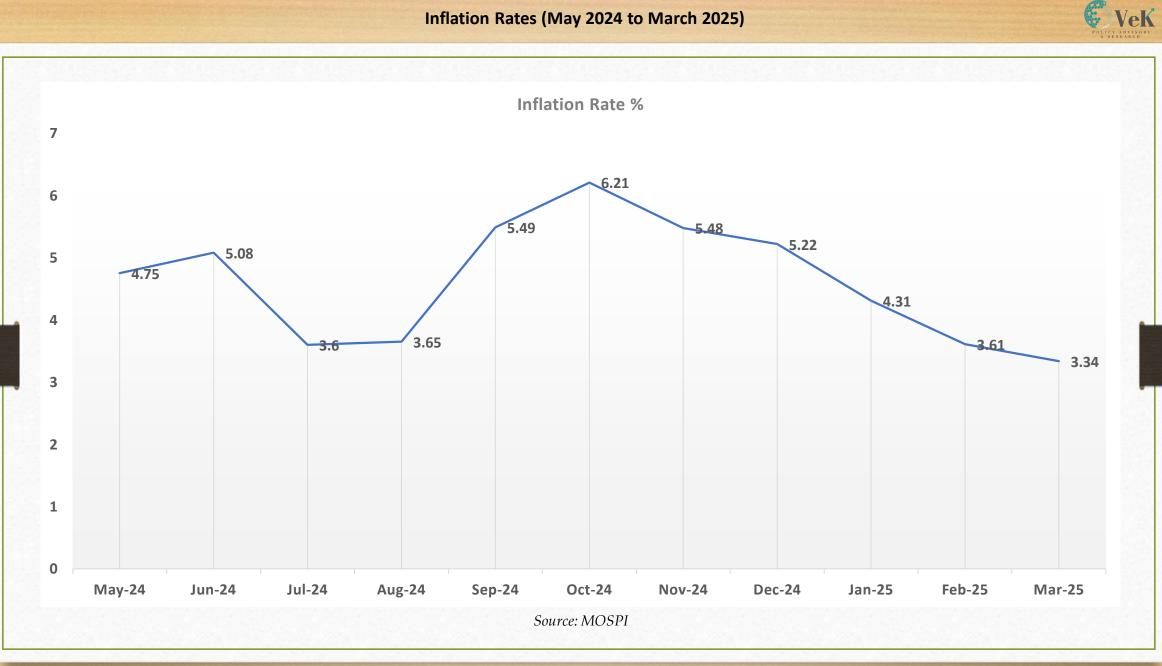
Sl. No. HS Code   1 72044900		Commodity	January 2024 (Value in US \$ Million)	January 2025 (Value in US \$ Million) 317.22	
		OTHER WASTE AND SCRAP	422.8		
2	72042190	OTHR WST AND SCRP OF STAINLESS STEEL	127.67	193.22	
3	72191300	HT-RLLD PRDCTS IN COILS OFTHCKNS >= 3 MM BT < 4.75 MM		122.67	
4	72191200	HT-RLLD PRDCTS IN COILS OF THCKNS >=4.7524.79MM BT<10 MM		75.52	
5	72251100	FLT-RLD PRDCTS OF SILICON ELCTRCL STL GRAIN ORIENTED	51.95	56.19	
6	72085110	PLATES OF FLAT-ROLD PRDCTS NOT IN COILS OFTHCKNS EXCD 10 MM HOT-RLD PICKLD	65.85	54.95	
7	72031000	FERS PRDCT OBTND BY DRCT RDCTN OF IRON ORE	42.46	53.14	
8	72083940	STRIPS OF FLAT-ROLD PRDCTS IN COILS OF A 24.63 THCKNS< 3 MM HOT-RLD,EXCL.PICKL		44.87	
9	72251920	FLT-RLD PRDCTS OF SILICON ELCTRCL STEEL36.04OTHR THAN GRAIN ORIENTED: COLD ROLLED36.04		40.97	
10	72191400	HT-RLLD PRDCTS IN COILS OF THCKNS<3 MM	7.47	38.15	



SI. No.	Quality Control Order	Products covered	Date of Issue	HS Codes	Description
1	Furniture (Quality Control) Order, 2025	Work chairs, General purpose chairs and stools, Tables and desks, Storage units, Beds, Bunk beds	14th February 2025	940320, 940330, 940350, 940360	Provided further that nothing in this order shall apply to micro and small enterprises as defined in clauses (h) and (m) respectively of section 2 of the Micro, Small and Medium Enterprises Development Act, 2006 (27 of 2006 till the expiry of eighteen months from the date of publication of this notification: Provided also that nothing in this order shall apply to goods or articles manufactured domestically by an enterprise, registered under "Udyam Portal" of the Ministry of Micro, Small and Medium Enterprises, wherein the investment in plant and machinery or equipment at original cost does not exceed twenty-five lakh rupees and the turnover does not exceed two crore rupees for the previous financial year as certified by a Chartered Accountant shall be exempted from implementation of this order.

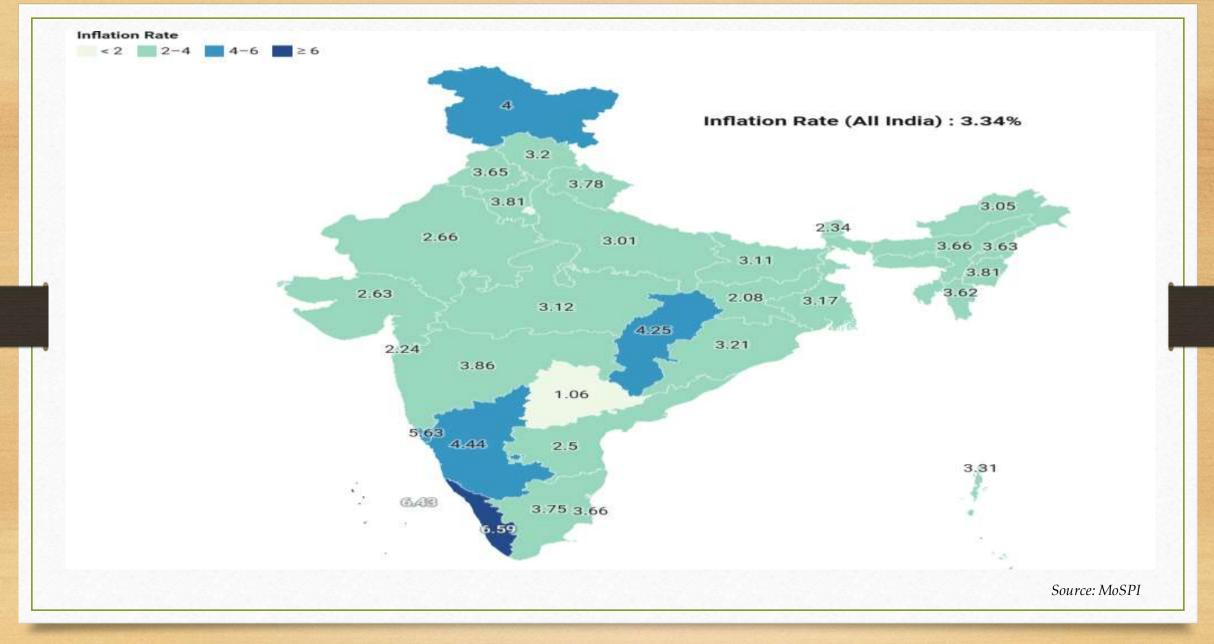
Source: BIS

## Inflation Rates (May 2024 to March 2025)



State-wise Inflation Rates (%) for March 2025 (Based on CPI)







Global Business Partners in Policy Advisory & Communication, Research & Economic Data Analysis, with in-depth knowledge of Legal, Trade, and Regulatory Affairs, and specialisation in various industry sectors.

For Further Information, please contact: Aman Singh, Senior Data Researcher +91 9871573570

> B-92, South City-I, Sector-30, Gurugram, Haryana – 122001 Email: info@vekommunicate.com Website: www.vekommunicate.com



The information contained in this report have been compiled from sources believed to be reliable and in good faith. While all efforts have been made to compile accurate information, VeK or its employees, affiliates, shall not be in any way responsible for any damage that may arise to any person from any inadvertent error in the information or omissions contained in the report.